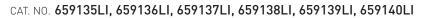
Datasheet Bolt LED Exit Sign











Bolt LED - Snap-fit



Bolt LED - Slide connect

Operation Mode	Maintained				
Nominal Input Voltage	230 - 240 V a.c. 50 Hz				
Battery	Li-ion 6.4 V 570 mAh				
Operating Temperature	10° C to 40° C				
Power Consumption	2.7 W				
Inrush current	5 A (peak)				
Light Source Life (LSL)	100,000 hrs				
Body Construction	Polycarbonate (White or Black finish)				
Diffuser Construction	Polycarbonate				
IP Rating	IP20				
IK Rating	IK04				
Weight	1.2 kg (Snap-fit) 1.3 kg (Slide connect)				
Compliance	AS/NZS 60598, AS/NZS 2293, AS CISPR 15				
Product Marking					









Bolt LED Exit Sign

CAT. NO. 659135LI, 659136LI, 659137LI, 659138LI, 659139LI, 659140LI



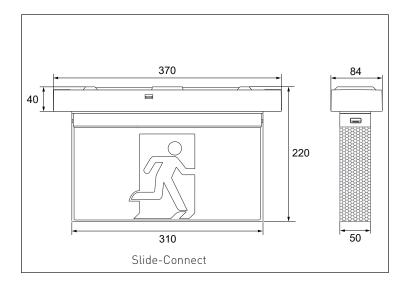


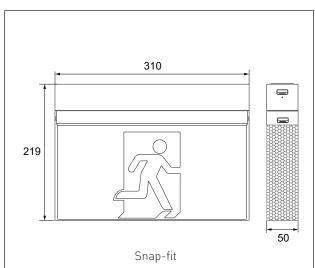


FEATURES

- An aesthetically pleasing design that is both slim and discrete.
- Honeycomb lens with matt finish diffuser sides for glare reduction and maximum light dispersion.
- Simple and fast maintenance with integrated push in tabs on diffuser and installation bracket.
- Two installation options:
 - Snap-fit bracket for fast installation and maintaining a sleek design.
 - Slide connect bracket designed for retrofit of previous slide connect generations.
- Large spring loaded auto-disconnect terminal block for ease of connection.
- Embedded Bluetooth for smart device connectivity.
- Low Power Wide Area Network type of communications utilising the LoRa platform.
- LoRa communication to maximise reliability, coverage and infiltration.
- iSmart[™] temperature sensing technology for the Li-ion battery.
- Electronics designed to lengthen the life of the battery, minimising maintenance costs.
- Wall or Ceiling mounted.
- Environment friendly battery.
- 5 Year Warranty.
- Designed and Manufactured in Australia.

DIMENSIONS





Note: All dimensions are in mm.

Bolt LED Exit Sign

CAT. NO. 659135LI, 659136LI, 659137LI, 659138LI, 659139LI, 659140LI







Spacing Table

Maximum spacing for 0.2 lux (Australia)

Classification	Maximum spacing between luminaries Mounting Height (metres)					
	2.1	2.4	2.7	3	3.3	3.6
C ₀ :E6.3	6.9	7.4	7.9	8.2	8.5	8.8
C ₉₀ :D6.3	8.5	8.8	8.9	9.1	9.1	9.2

As per AS/NZS 2293:2018

Maximum spacing for 1 lux (New Zealand)

Classification	Maximum spacing between luminaries Mounting Height (metres)					
	2.1	2.4	2.7	3	3.3	3.6
C ₀ :E6.3	4.1	4.1	-	=	=	=
C ₉₀ :D6.3	4.0	3.7	-	-	-	-

As per AS/NZS 2293:2018

Note: Theatre versions have no classification as they are an internally illuminated sign as per AS/NZS 2293.

Cat. No.	Description	
Snap-fit bracket		
659135LI	Maintained LED set of 3xRM Decals SS/DS – White – LIION	
659136LI	Maintained LED set of 3xRM Decals SS/DS- Theatre – LIION	
659139LI	Maintained LED set of 3xRM Decals SS/DS – Black – LIION	
Slide connect bracket		
659137LI	Maintained LED set of 3xRM Decals SS/DS – White – LIION	
659138LI	Maintained LED set of 3xRM Decals SS/DS - Theatre- LIION	
659140LI	Maintained LED set of 3xRM Decals SS/DS – Black – LIION	
Accessories		
659459	L-Bracket for Snap-fit Models - White	
686215	L-Bracket for Slide Connect Models - White	
686216	Wire Suspension Kit (2x6 m)	
686235	Wire guard for Wall Mount Exit Signs	
686236	Wire guard for Ceiling Mount Exit Signs	
686260	Suspension Rod Kit 600 mm – White	
686261	Suspension Rod Kit 1200 mm – White	
686262	Suspension Rod Kit 3000 mm – White	
686263	Suspension Rod Kit 600 mm – Black	
686264	Suspension Rod Kit 1200 mm – Black	
686265	Suspension Rod Kit 3000 mm – Black	
659460	Anti-tamper Kit - White	
659461	Anti-tamper Kit - Black	
686270	Weatherproof IP65 Enclosure	

RM = Running Man, DS = Double-Sided, SS = Single-Sided

Note: Theatre versions comply with AS/NZS 2293 as an internally illuminated sign without a classification.

Legrand - Australia 1300 369 777 www.legrand.com.au ABN 31 000 102 661

www.legrand.co.nz

Legrand - New Zealand 0800 476 009

